JEOPARDY!\* Junior Edition is based on the television program Jeopardy!

produced by Merv Griffin Enterprises, a Unit of Columbia Pictures Entertainment, Inc.

Copyright © © 1989 Jeopardy Productions, Inc. All Rights Reserved. Merv Griffin Enterprises did not write any of this program material and makes no representation as to its content.

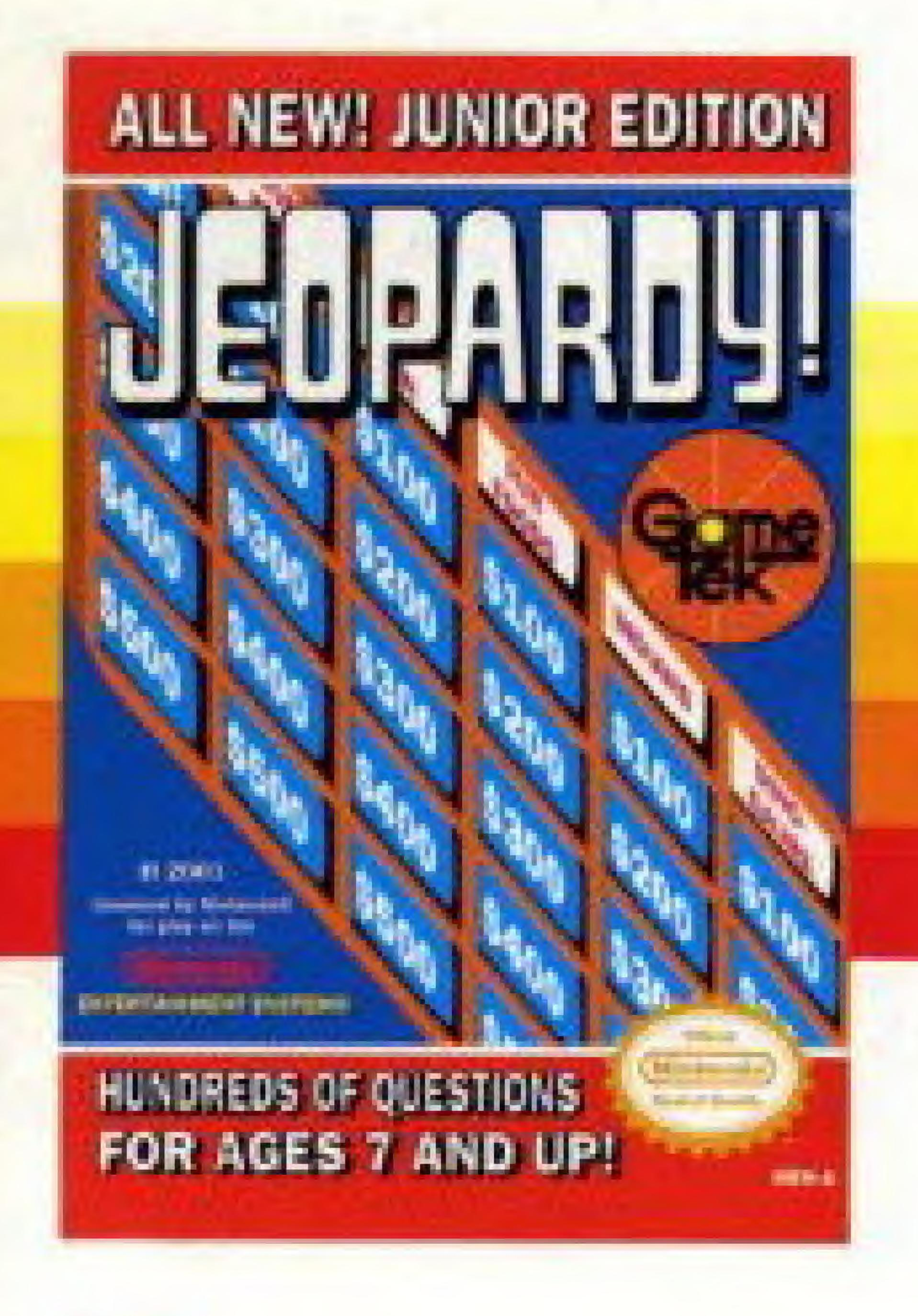
Nintendo® and Nintendo Entertainment System® are Trademarks of Nintendo of America Inc.





Game Tek is a trademark of IJE, Inc. 2999 North East 191 Street North Miami Beach, Florida 33180 USA © 1988 Game Tek. All Rights Reserved.

Printed in Japan





INSTRUCTION
BOOKLET

# Now you're "into fun and Games!" with

We are the hi-tech electronic entertainment company that puts you in the picture with home versions of televison's top game shows. These are games the whole family loves, the games they can play...either together or alone against the computer.

GameTek's Nintendo version of Jeopardy!® Junior Edition is fast paced and full of surprises, just like its Nintendo Jeopardy! adult version and just like the actual television show. Choose your category, then your wager. Be the first to press the buzzer and enter the correct question...and the "cash" is yours!



This official seal is your assurance that Mintendo\* has reviewed this product and that has met our standards for excellence in workmanship, reliability and entertainment value. Always look for this seal when buying games and accessories to ensure complete compatibility with your Nintendo Entertainment System\*

This game is licensed by Nintendo® for play on the (Nintendo)

e (Nintendo)
ENTERTRIMENT

Nintendo and Nintendo Entertainment System are trademarks of Nintendo of America Inc.

Here's the answer

One of the highest-rated game shows in TV history.

You know the question:


What is Jeopardy?

Here's the answer.

A great Nintendo game for kids, pre-teens and teens!

And here's the question:

What is the new Jeopardy! Junior Edition?



#### CONTRIBUTE.

How To Use The Controller	4
Setting Up The Game	6
How To Play Jeopardy!	8
Daily Double	12
Double Jeopardy!	14
Final Jeopardy!	. 16
Message To Players	. 18
Hints On Game Play	19

#### HOW TO USE THE CONTROLLER

If 1 player plays alone or against the computer, only Controller 1 is used.

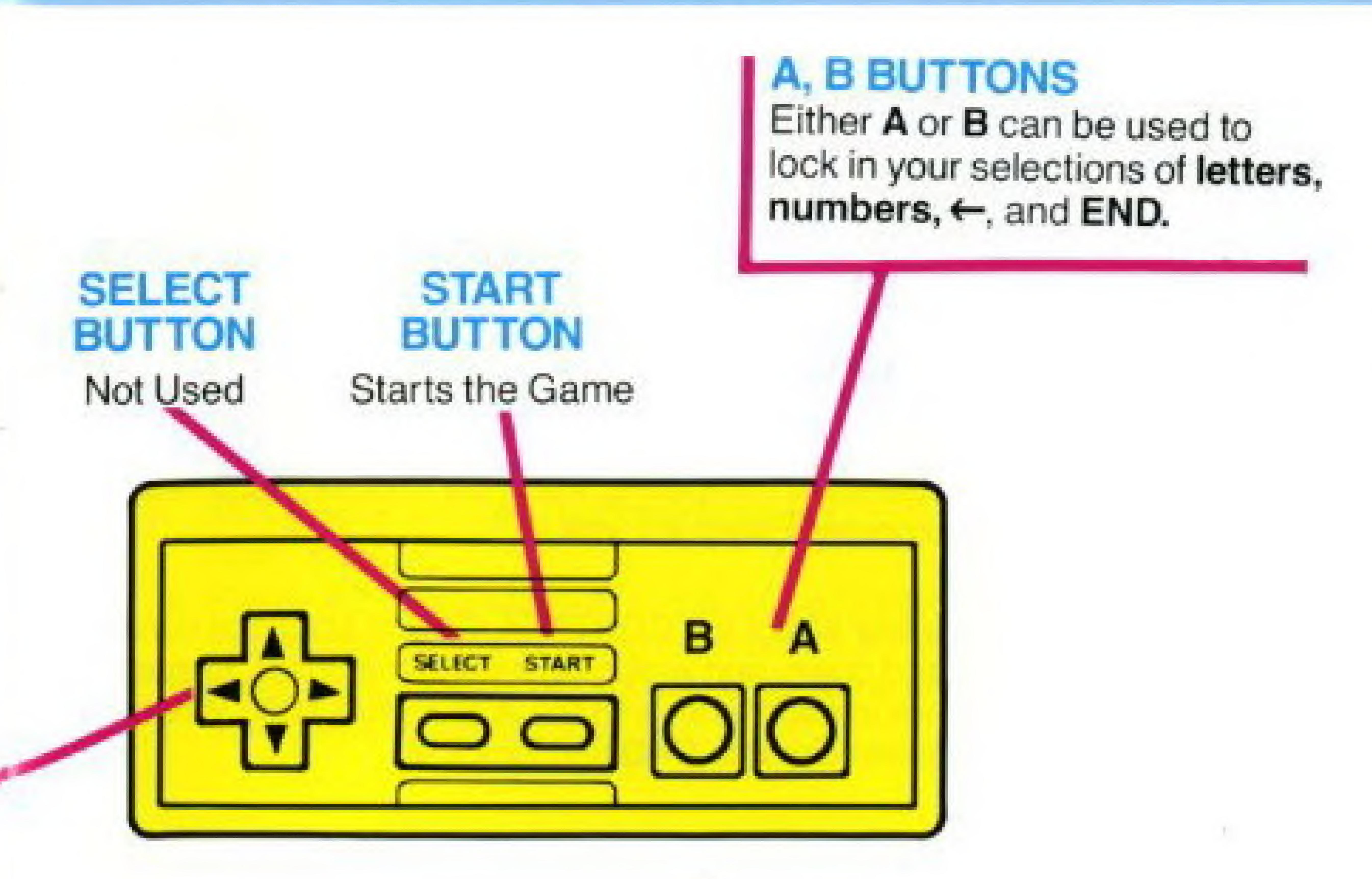
If 2 players are competing, Player #1 uses Controller 1 and Player #2 uses Controller 2.

If 3 players are competing, Player #1 and Player #3 share Controller 1.

They hold it together when trying to be first to buzz in with a response. Player #1 presses the center circle on the CONTROL PAD and Player #3 presses the A or B BUTTON.

#### CONTROLPAD

In all games, pressing the arrowed tips in any of the four directions scrolls the cursor left and right or up and down to stop on the desired letters and numbers that spell out your answer. You can even "wrap around" the ends, to the right or left, over the top or under the bottom, to reach the letters you need more quickly.



L

#### SETTING UP THE GAME

- Players decide in advance who is to go first, second. etc.
- Player #1, press the START BUTTON when the flashing instructions PRESS START TO BEGIN come on the screen.
- Player #1, scroll the CONTROL PAD to the right to light up the desired number of players (1-2-3). Lock it in with the A or B BUTTON.
- Players decide on the SKILL LEVEL (1•2•3) of the game based on the time allotted for answering a question (50 seconds for Level 1, 45 seconds for Level 2, 40 seconds for Level 3). Player #1, lock in the agreedupon level.
- If fewer than three players are competing, they may choose (YES•NO) to play against the computer. Player #1, lock it in.
- B Player Identification
  - a. Player #1, use the four tips of the CONTROL PAD to scroll the cursor right and left, up and down, and wrapping around the board, to spell out your name. Lock in each letter with the A or B BUTTON. When your name is complete, scroll to END and lock it in.

b. Player #1, you are shown a kid at the first console, and you are asked, WOULD YOU LIKE A NEW CHARACTER? YES•NO. Move right or left to your answer and lock it in. If your answer is YES, you do want a new character, press the A or B BUTTON. The characters will change (boys and girls) until you get to the one you like. When you do, scroll to NO, you don't want a new character, and lock in your answer. That character is now "YOU."



c. Player #2, follow steps a. and b. using Controller 2. Player #3, follow steps a. and b. using Controller 1. If Player #3 is a computer player (see Step 5), a computer kid's name and character appear on the screen automatically.

#### **HOW TO PLAY JEOPARDY! Junior Edition**

- The Jeopardy! board appears on the screen. Player #1, you are directed to choose a category and a wager. To do this:
  - a. Press the CONTROL PAD right or left to move horizontally across the six categories. Stop at your selection, then lock it in with the A or B BUTTON. (Categories are often abbreviated at the top of the column because of space limitations. But the same category also appears spelled out at the bottom of the screen.)



- b. Move the CONTROL PAD up or down to select a wager from \$100 to \$500. (Generally, the higher the wager, the harder the question.) Lock in your wager with the A or B BUTTON.
- All players now get ready for the "answer" to appear on the screen and to be the first to jump in with the "question."
  - a. Players #1 and #3, you share your hold on Controller 1: Player #1,

- get set to press the center of the CONTROL PAD; Player #3, get set to press either the A or B BUTTON.
- b. Player #2, you use the CONTROL PAD of Controller 2.
- As soon as the "answer" appears, a timer starts the countdown, waiting for a player to buzz in.
  - a. If one player does jump in with a buzz, go directly to Step 4.
  - b. If no player buzzes in and the time runs out, the "answer" and correct "question" both appear on the screen. The original player then selects a new category and wager.



The player who has buzzed in first has total control of the board, shutting out all other players. The "answer" reappears on the screen, along with the first part of the "question" (WHO IS... or WHAT IS... or WHAT ARE, etc.). Below that is the alphabet/number board on

which the "question" is to be completed. For this explanation, we'll say it's Player #1 who has buzzed in first.



- a. Player #1, scroll the cursor to spell out your "question," locking in each letter with the A or B BUTTON.
- b. Scroll to END and lock in the word or words with the A or B BUTTON.
- c. Spelling must be completed before the timer (lower right of screen) reaches 00.

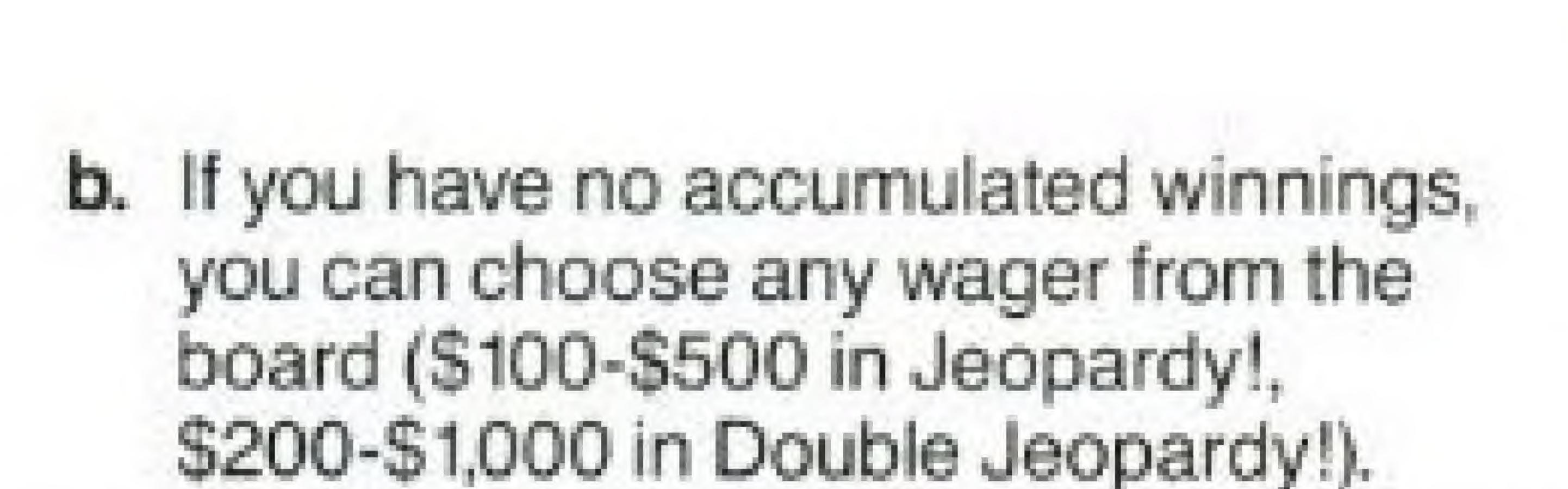
- If the "question" is correct, the amount wagered is posted on Player #1's console and added to any previous winnings.
- If the "question" is incorrect, the amount wagered is deducted from these winnings, going to a minus figure when necessary. The "answer" then reappears on the screen, and the remaining players get the chance to jump in again to try the "question." (The player who answered incorrectly cannot try again.)
- The player who gives the correct "question" gets to select the next category and wager.
- Play continues until the board is cleared.



#### DAILY DOUBLE

- During play, a hidden Daily Double appears behind one of the 30 windows on the board. If you are the player who selects the wager covering the Daily Double, you automatically shut out the other players and get to try that "question" alone.
  - a. If you have already accumulated winnings (for example, \$250), you can wager any amount between \$5 and \$250 by scrolling in that amount on the Daily Double screen.







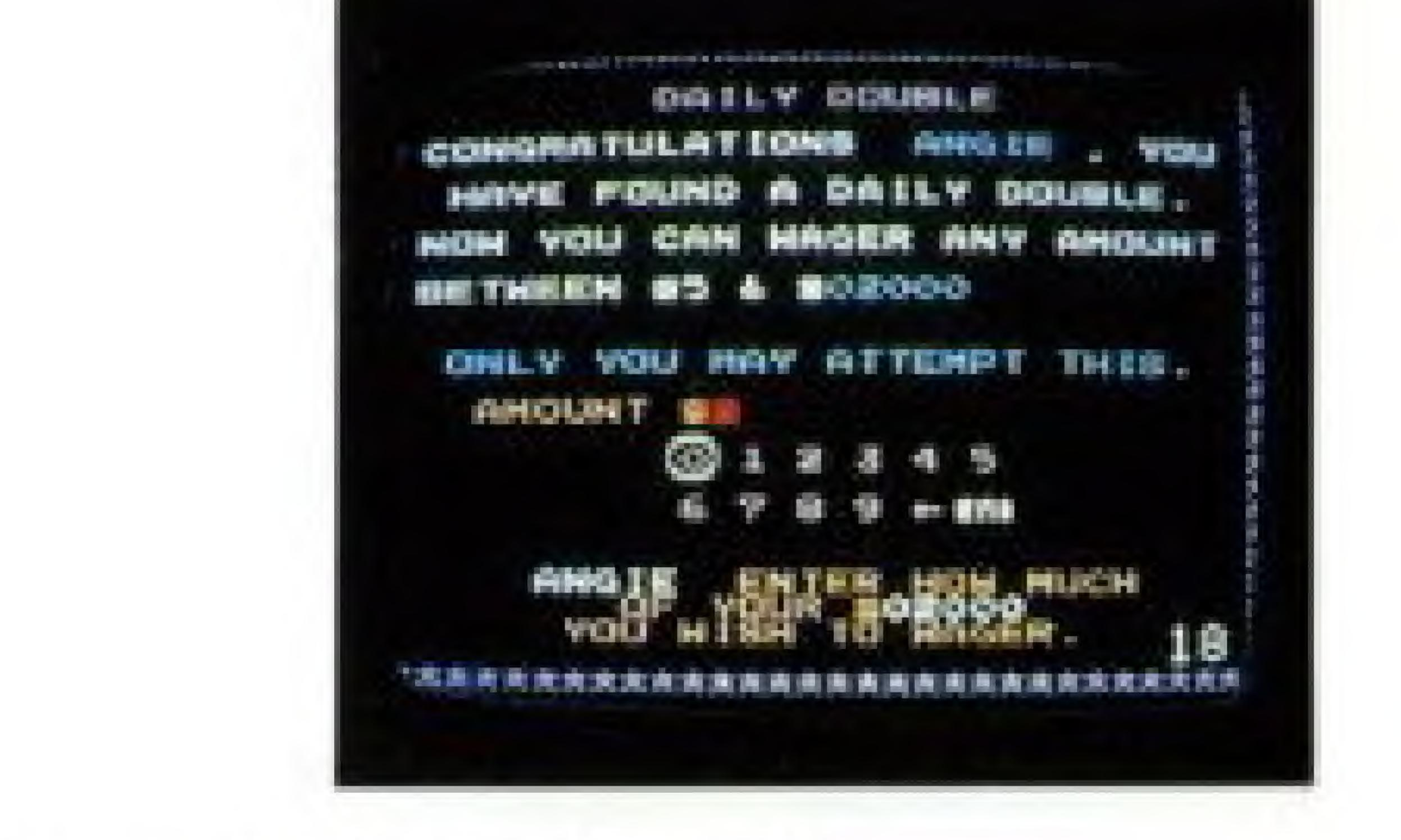
If your "question" is correct, the value of the wager is added to your score; if incorrect, it is deducted.

13

#### DOUBLE JEOPARDY!

- Once the Jeopardy! board is completed, the Double Jeopardy! round begins.
- Double Jeopardy! is played in the same manner as Jeopardy! except that:
  - a. The categories change.
  - b. The wagers are doubled (\$200-\$1,000).





- c. Two Daily Doubles are hidden randomly on the board.
- The player with the lowest score in Jeopardy! gets to start Double Jeopardy!

#### FIRAL JEOPARDY!

Upon the completion of Double Jeopardy! all players with winnings accumulated get to compete in Final Jeopardy!

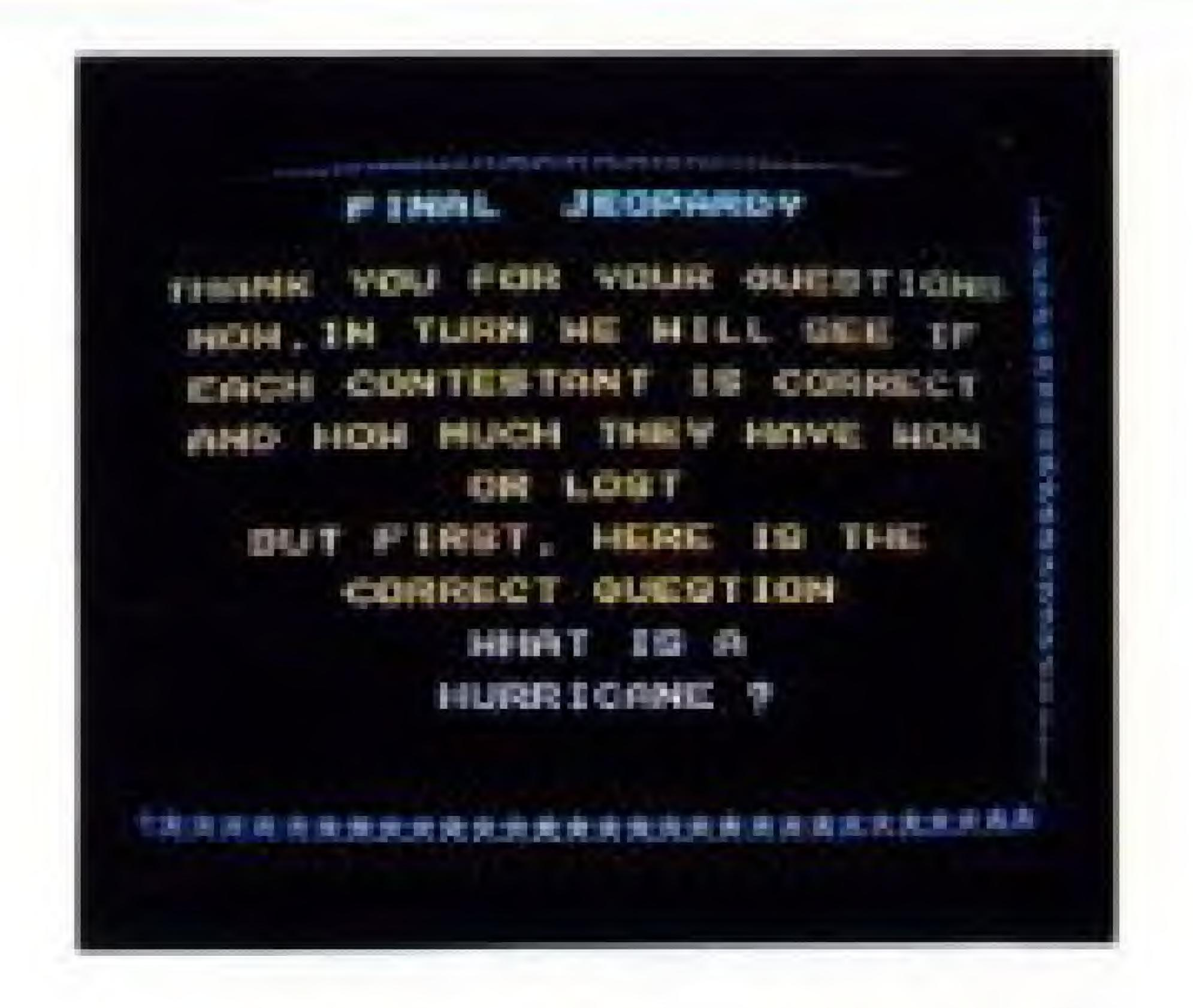
First, the category is displayed, and each player can bet all, part, or none of his money. (The other players are asked to look away from the screen while this is being done.)



Next, the "answer" is displayed, and each player, in turn, scrolls the cursor to spell out the "question," again with the other players looking away.



The correct answer is displayed. Those players with correct answers have their wagers added to their scores; wagers for incorrect answers are deducted.



The player with the most money from all three games combined is the winner.



#### MESSAGE TO PLAYERS

- This cartridge uses a program which will randomly access data. At the end of play, the file is cleared and made available for future play. This is very much like shuffling a deck of cards after each game. Categories and questions are always selected at random by the computer, so although there are almost 2,000 questions in over 400 categories, repetition will occur.
  - If repetition does occur and you wish to reshuffle the file, press the RESET button. This will initiate a new game and reshuffle the questions and categories in this file.
- This game has been programmed to utilize the full TV screen. Since some older model TV sets have rounded screens, a portion of the image may be blocked out.

#### HIMTS ON GAME PLAY

- Words should be spelled as accurately as possible, though some very minor misspellings may be accepted. Be sure to check the spelling of a completed word before you scroll the cursor to END to lock it in.
- You can "erase" letters by scrolling the cursor to ←, the correction symbol. You must do this before you scroll to END.
- If your "question" deals with a person's name, try to give both the first and last names.
- If your "question" deals with numbers as part of names, such as World War I or King Henry VIII, be sure to include the numbers, either as I or VIII, or 1 or 8, or ONE or EIGHTH.
- If your "question" is shown on the screen as "WHO ARE or WHAT ARE...," be sure to answer in the plural form of the word.
- If your "question" calls for a pair of words (or names), be sure to enter them in the order most commonly used, such as BOW AND ARROW, not ARROW AND BOW.
- 2 Spacing between words is optional. You can connect all your words as

- one, or if you want to insert spaces and you have enough time, scroll the cursor to the blank space between & and ←, and lock it in.
- When playing against the computer, an incorrect "question" inserted by the computer might look something like this: XX??+//. This is not a "bug" in the game, but rather an unrecognizable word programmed for the computer to make an error. (Yes, it really does!)

#### SAFETY PRECAUTIONS

- This high-precision Game Pak contains complex electronic circuitry. Avoid temperature extremes when storing it or unnecessary shock when moving it.
- Terminal connectors should not be touched or allowed to get wet or dirty. This can damage the game.
- BI Never attempt to open or take apart the Game Pak.
- Do not clean the Game Pak with paint thinner, benzene, alcohol, or any such solvents.
- Be certain that the Control Deck POWER SWITCH is turned off when inserting or removing the Game Pak cartridge.

#### COMPLIANCE WITH FCC REGULATIONS

This equipment generates and uses radio frequency energy and if not installed and used properly, that is, in strict accordance with the manufacturer's instructions, may cause interference to radio and television reception.

It has been type-tested and found to comply with the limits for a Class B computing device in accordance with the specifications in Subpart J of Part 15 of FCC Rules, which are designed to provide reasonable protection against such interference in a residential installation. However, there is no guarantee that interference will not occur in a particular installation. If this equipment does cause interference to radio or television reception, which can be determined by turning the equipment off and on, the user is encouraged to try to correct the interference by one or more of the following measures:

- · Recrient the receiving antenna
- Relocate the NES with respect to the receiver
- Move the NES away from the receiver
- Plug the NES into a different outlet so that computer and receiver are on different circuits.

If necessary, the user should consult the dealer or an experienced radio/television technician for additional suggestions. The user may find the following booklet prepared by the Federal Communications Commission helpful:

"How to Identify and Resolve Radio —TV Interference Problems." This booklet is available from the U.S. Government Printing Office, Washington, D.C. 20402, Stock No. 004-000-00345-4.



### LIMITED WARRANTY


GameTek, Inc. warrants to the original purchaser of this GameTek software product that the medium on which this computer program is recorded is free from defects in materials and workmanship for a period of ninety (90) days from the date of purchase. This GameTek software program is sold "as is," without express or implied warranty of any kind, and GameTek is not liable for any losses or damages of any kind resulting from use of this program. GameTek agrees for a period of ninety (90) days to either repair or replace, at its option, free of charge, any GameTek software product, postage paid, with proof of date of purchase, at its Factory Service Center.

This warranty is not applicable to normal wear and tear. This warranty shall not be applicable and shall be void if the defect in the GameTek software product has arisen through abuse, unreasonable use, mistreatment or neglect. THIS WARRANTY IS IN LIEU OF ALL OTHER WARRANTIES AND NO OTHER REPRESENTATIONS OR CLAIMS OF ANY NATURE SHALL BE BINDING ON OR OBLIGATE GAMETEK. ANY IMPLIED WARRANTIES APPLICABLE TO THIS SOFTWARE PRODUCT, INCLUDING WARRANTIES OF MERCHANTABILITY AND FITNESS FOR A PARTICULAR PURPOSE, ARE LIMITED TO THE NINETY (90) DAY PERIOD DESCRIBED ABOVE. IN NO EVENT WILL GAMETEK BE LIABLE FOR ANY SPECIAL, INCIDENTAL OR CONSEQUENTIAL DAMAGES RESULTING FROM POSSESSION, USE OR MALFUNCTION OF THIS GAMETEK SOFTWARE PRODUCT.

Some states do not allow limitations as to how long an implied warranty lasts and/or exclusions or limitations of incidental or consequential damages so the above limitations and/or exclusions of liability may not apply to you. This warranty gives you specific rights, and you may also have other rights which vary from state to state.

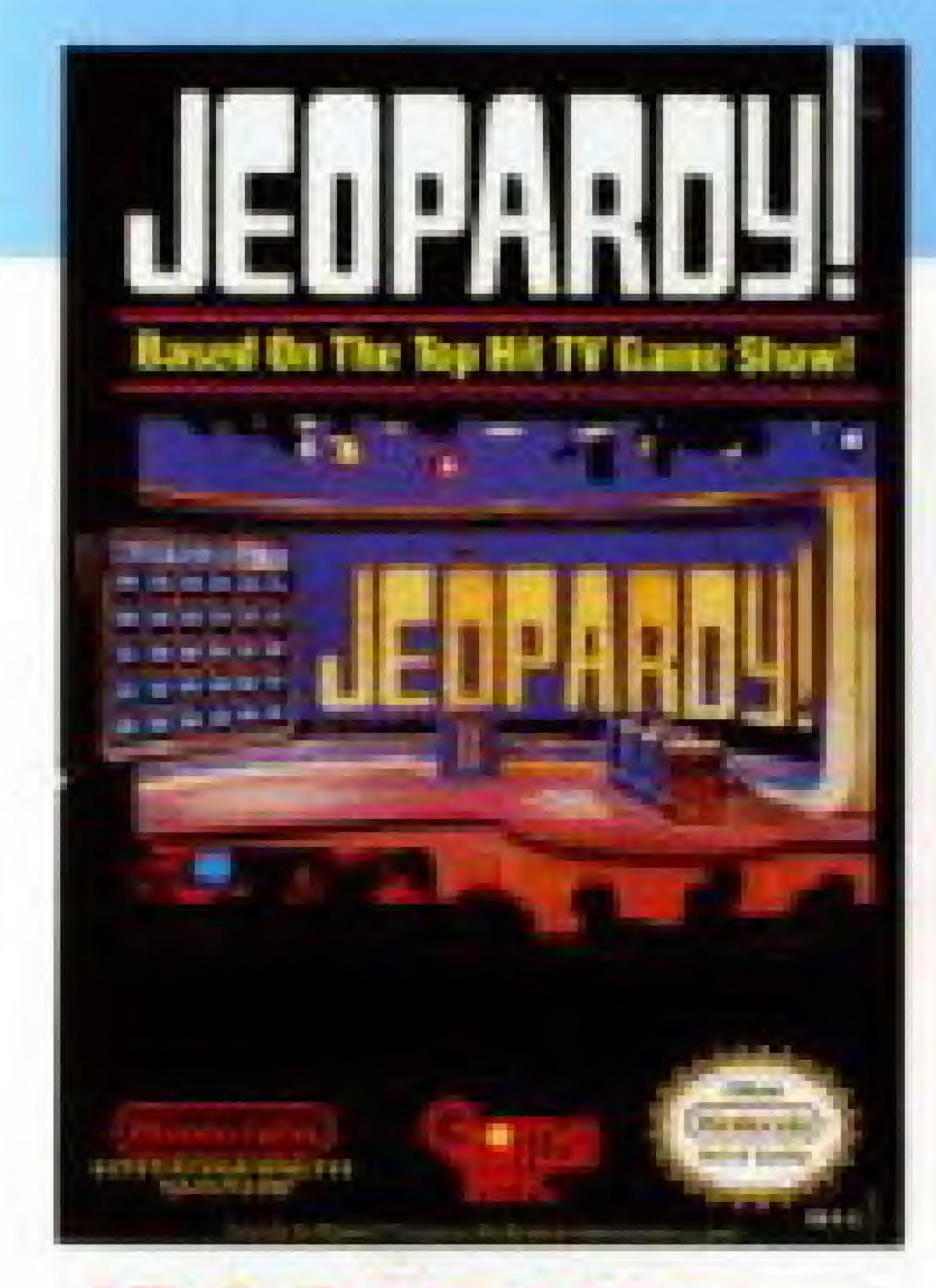
## Look For These Other Exciting Games From





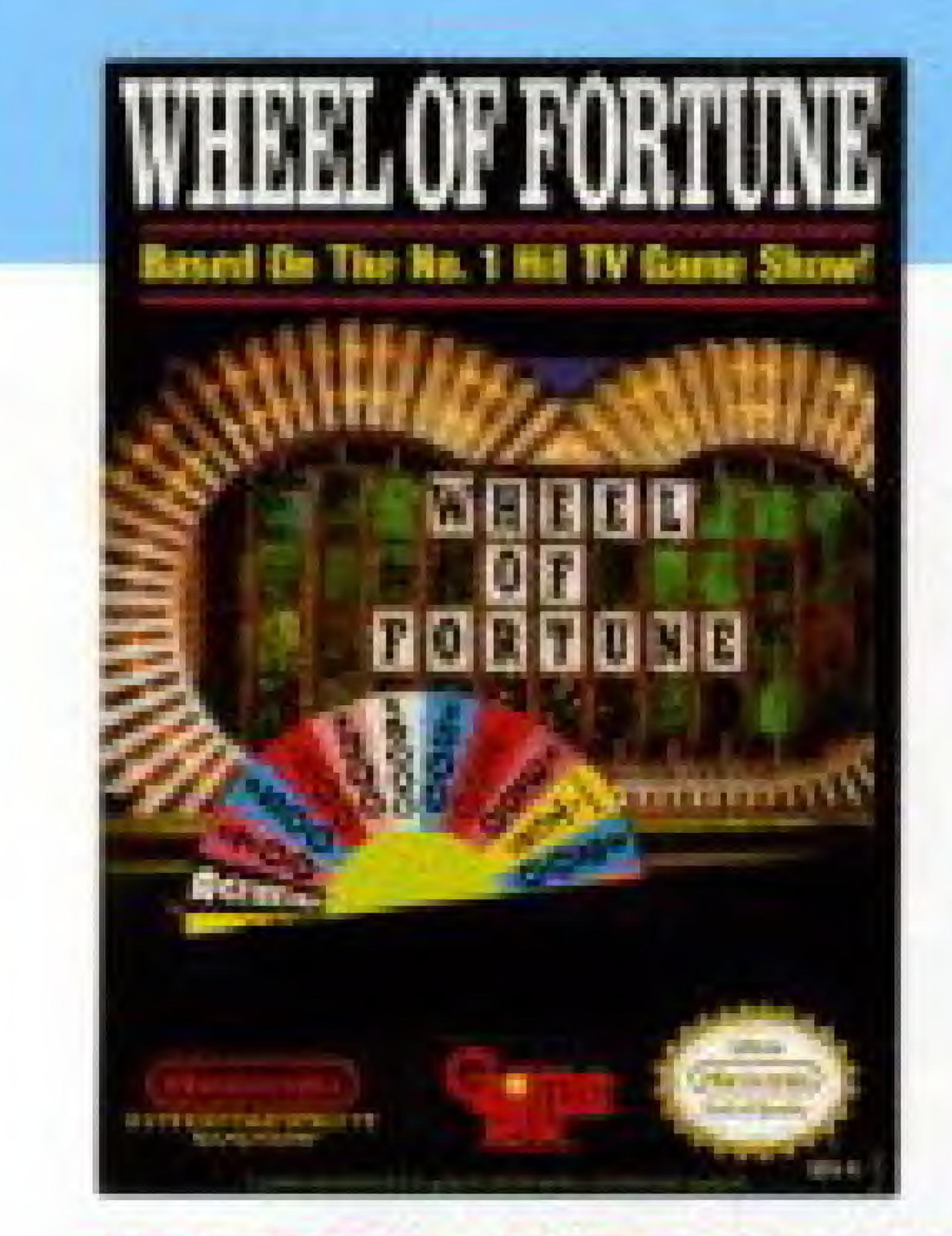
# WHEEL OF FORTUNE® Junior Edition

This lively and challenging junior version of the terrific Nintendo adult game creates all the excitement of the hottest game show on TV. Now, kids to teens can spin for consonants, buy vowels, and solve puzzles without going bankrupt...and with great fun!



#### JECPARDY


With almost 2,000
"answers" just waiting
for your "questions," this
Nintendo version of the
second-highest-rated TV
game show is great fun
and a areat challenge!



#### WHEELOF FORTUNE


The highest-rated game show in television history makes for exciting Nintendo game play. Spin the wheel, guess the letters, and watch the hostess reveal the words. Hours of family fun.

## Look For These Other Game Exciting Games From Tek



It's time to go Hollywood! Hollywood Squares, that is, It's tic-tac-toe with a twist—get whether a "star" is giving a correct answer or making one up. And keep in mind that they don't always tell the truth! Consider the question, then agree or disagree with our electronic celebrities and the big bucks will be yours if you're





The kids' TV game show that debuts on Nintendo. Kids get to test their minds on subjects from rock to rocks, then test their skill and reflexes on the Physical Challenges and the famous Double Dare Obstacle Course. Double Dare is Double Action and Double Fun!